# Decision Analyst Global Economic Indices September 2016

Arlington, Texas—The following chart compares Decision Analyst's U.S. Economic Index to the Economic Indices for other countries. South America is in trouble. Chile has declined by 6 points and Colombia has declined by 5 points in the past 12 months, and Argentina and Peru have also declined. There are glimmers of hope in Europe. The Economic Indices in Germany, Italy, Spain, and the United Kingdom are trending up, and the initial impact of Brexit on the U.K. appears to be minimal, so far.

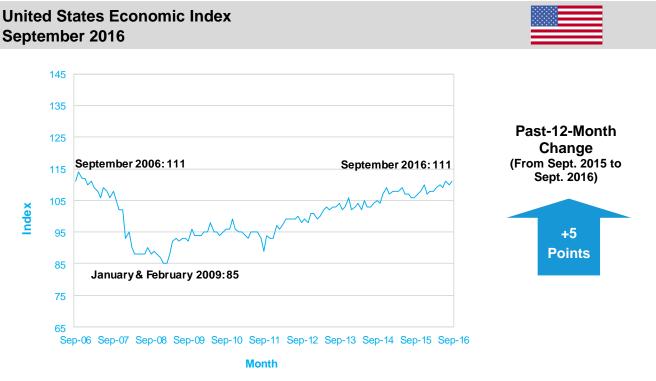
Decision Analyst Global Economic Indices September 2016			
North America		September 2016 Index	Past-12-Month Change (From Sept. 2015 to Sept. 2016)
	United States	111	<b>↑</b> +5
*	Canada	95	<b>↑</b> +7
	Mexico*	94	<b>↑</b> +5
South Am	nerica		
•	Argentina*	84	<b>↓</b> -3
	Brazil*	91	<b>↑</b> +7
*	Chile*	88	♥ -6
	Colombia*	100	♥ -5
<b>@</b>	Peru*	107	<b>↑</b> +3
Europe			
	France	89	→ +/-0
	Germany	107	<b>↑</b> +3
	Italy	98	<b>↑</b> +3
	Russian Federation*	96	<b>↑</b> +4
- <u>18</u>	Spain*	102	<b>↑</b> +6
	United Kingdom	109	<b>↑</b> +3
Australia	/Asia		
*	Australia*	95	<b>↑</b> +2
۲	India*	124	↑ +1

\* The Index numbers for Argentina, Australia, Brazil, Chile, Colombia, India, Mexico, Peru, the Russian Federation, and Spain are 3-month moving averages to smooth out month-to-month fluctuations. The reported Index number averages the current month with the previous 2 months.

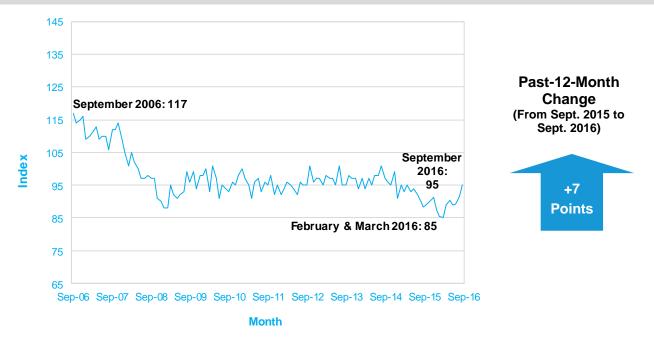


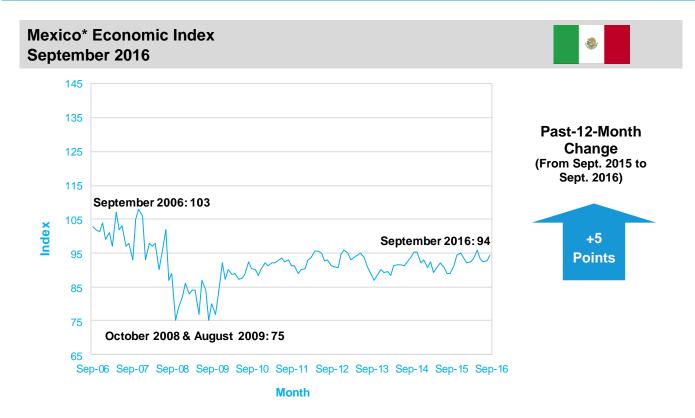
Cristi Allen, Publicity, callen@decisionanalyst.com 604 Avenue H East, Arlington, Texas 76011-3100 Phone: 1-817-640-6166 = www.decisionanalyst.com The Decision Analyst Economic Indices are based on monthly online surveys in the respective countries; these surveys provide inputs to Decision Analyst's econometric models that compute the Economic Indices for each country.

### **North America**



#### Canada Economic Index September 2016

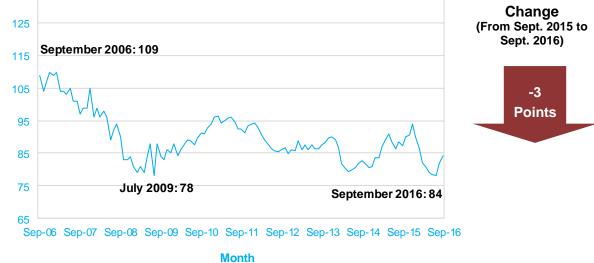


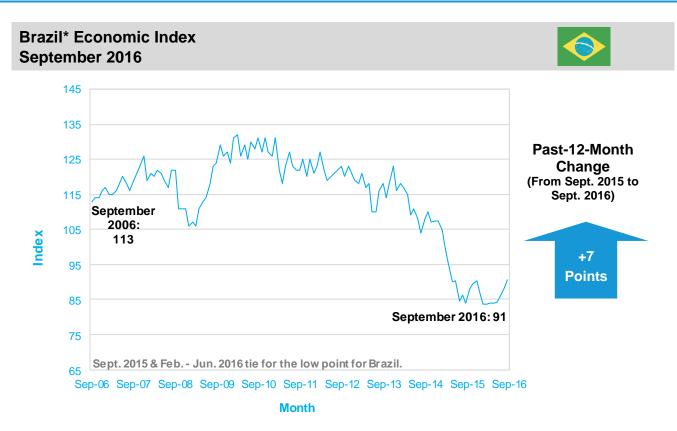


# **South America**

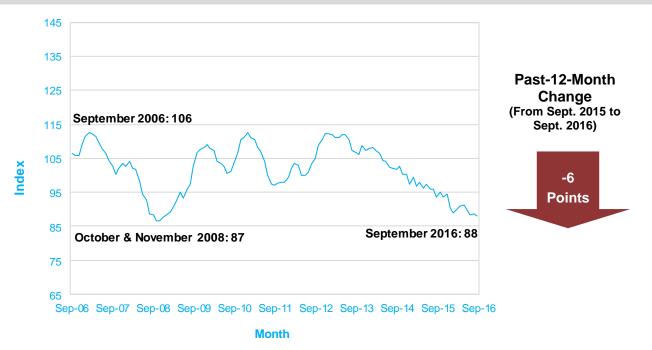
ndex

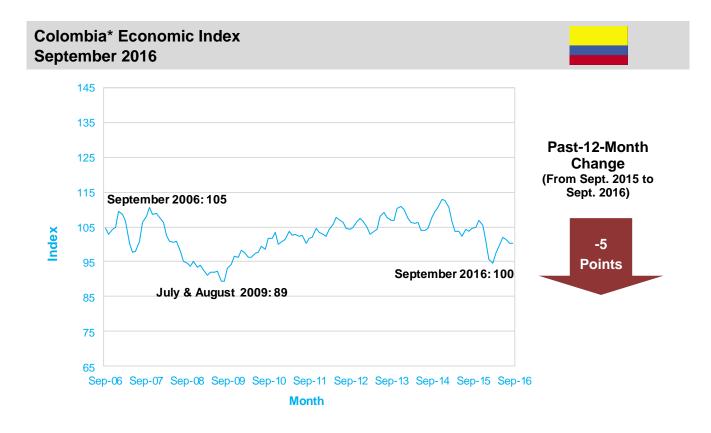




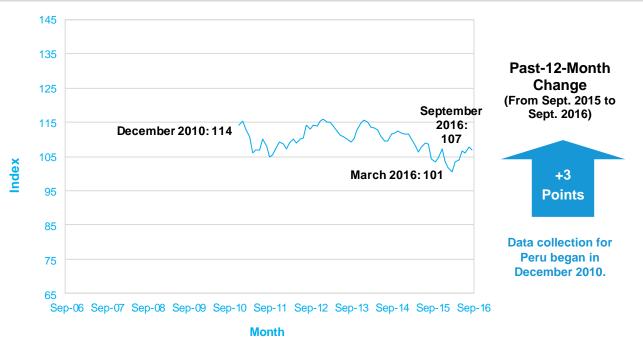


### Chile\* Economic Index September 2016

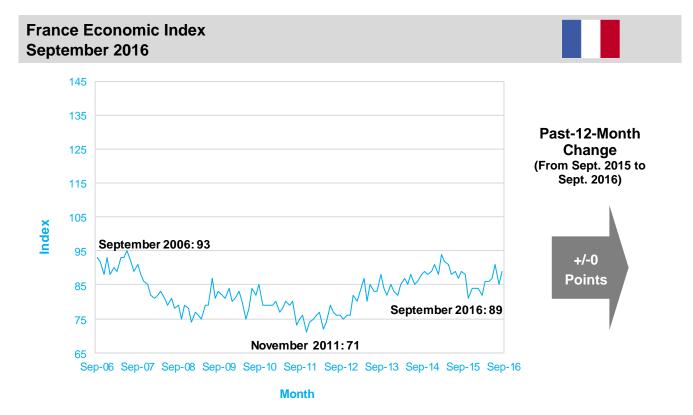




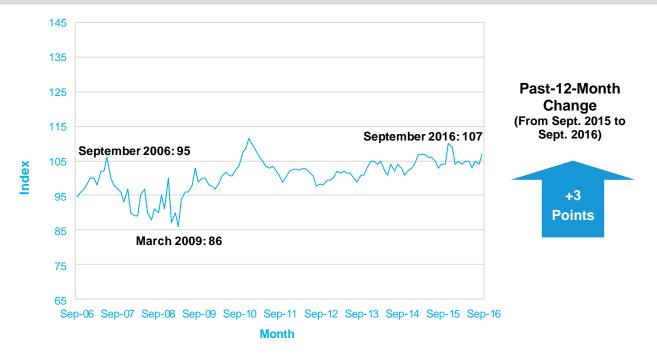
Peru\* Economic Index September 2016

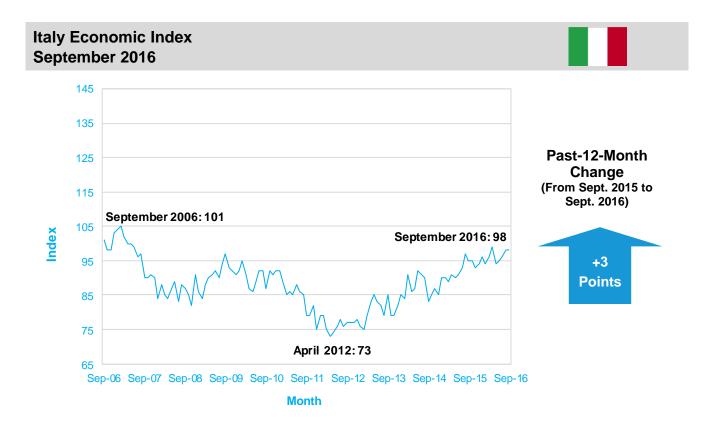


## **Europe**



Germany Economic Index September 2016



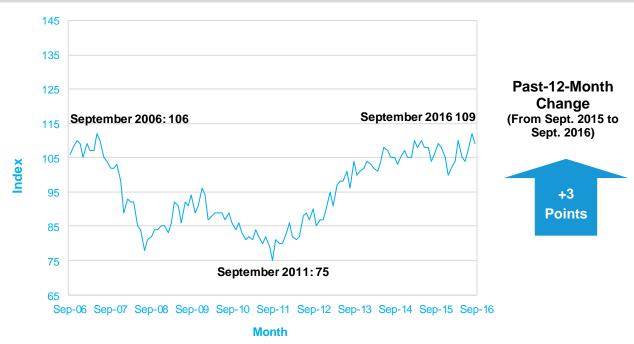


# Russian Federation\* Economic Index September 2016

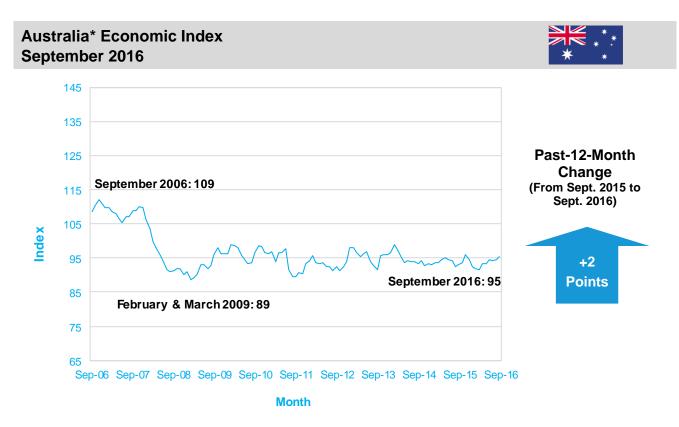




### United Kingdom Economic Index September 2016



## Australia/Asia







## \*Three-Month Moving Average

The Index numbers for Argentina, Australia, Brazil, Chile, Colombia, India, Mexico, Peru, the Russian Federation, and Spain are 3month moving averages to smooth out month-to-month fluctuations. The reported Index number averages the current month with the 2 previous months. Prior to July 2013, the Index numbers reported for Germany were a 3-month moving average. Starting in July 2013, the Index numbers reported for Germany are the actual monthly numbers.

## **Methodology**

The Decision Analyst Economic Index is based on a monthly online survey of several thousand households balanced by gender, age, and geography. The scientific survey is conducted in the last 10 days of each month. The Economic Index is calculated from 9 different economic measurements using a sophisticated econometric model. The result is a snapshot of coming economic activity in each country surveyed, as seen through the eyes of representative consumers living in the respective countries.

Decision Analyst conducts its concurrent economic surveys each month in Argentina, Australia, Brazil, Canada, Chile, Colombia, France, Germany, India, Italy, Mexico, Peru, the Russian Federation, Spain, United Kingdom, and the United States. Whenever the Decision Analyst Economic Index is greater than 110, it tends to signal an expanding economy. An Index value of 90 to 110 suggests a no-growth or slow-growth economy, and near or below 90 generally indicates economic contraction. These guidelines vary by country, however.

### **About Decision Analyst**

Decision Analyst (www.decisionanalyst.com) is a global research and analytical consulting firm specializing in strategy research, new product development, advertising testing, and advanced modeling for marketing decision optimization. For more than 35 years the firm has delivered competitive advantage to clients throughout the world in consumer packaged goods, high technology, retail, medical, automotive, and other industries.